

SERIES 3100 PRESSURE RELIEF VALVE

TECHNICAL DATA SHEET



Series 3100 PR Valve

Material Specifications

Item	Description	Material	Specification	
1	*Cover	Aluminum	ASTM B209, Alloy 6061	
2	Spring Retainer	Steel, Plated	ASTM A307, A164	
2A	*Spring Retainer	Cast Aluminum	ASTM B26-65, Alloy SC64D	
3	Nuts, Adjusting	Steel, Plated	ASTM A307, A164	
4	Washer	Steel, Plated	ASTM A307, A164	
5	Spring	Steel	N/A	
5A	*Spring	Steel	N/A	
6	Shaft	Stainless Steel	ASTM A581, Type 304	
7	O-Rings	Buna-N	ASTM D2000	
8	Seal Holder	Cast Aluminum	ASTM B26-65, Alloy SC64D	
9	Seal Disk	Rubber	N/A	
10	Disk	Teflon Cloth	N/A	
11	Seal Retainer	Aluminum	ASTM B209, Alloy 6061	
12	Screws	Stainless Steel	ASTM A581, Type 304	
13	Base	Cast Iron	ASTM A126, Class B	

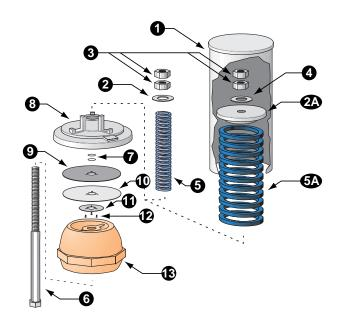
^{*}Model PR 900 only

Applications

The Series 3100 Pressure Relief Valves are designed to provide effective pressure surge protection for irrigation systems. These valves reliably protect your system from costly damage caused by pressure surges.

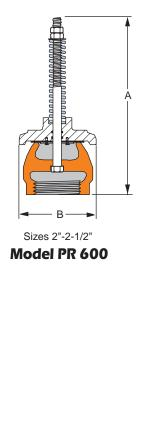
Features

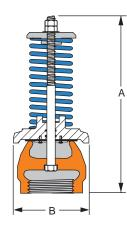
- Provides economical pressure surge protection for irrigation systems.
- Spring loaded design is simple and dependable.
- Adjustable pressure setting maximizes performance for individual applications.
- Cast Iron body and Stainless Steel shaft offer strength and corrosion resistance.
- Standard NPT pipe threads for ease of installation.
- Factory preset and tested to ensure accurate, sensitive operation.
- Stainless Steel guide rod and Teflon seal provide smooth, reliable performance.
- Tamper-proof Aluminum cover protects components from weather and vandalism. (Model PR 900 only)
- Oil tempered coil springs provide responsive operation for individual pressure range.



SPECIFICATIONS

SERIES 3100 PRESSURE RELIEF VALVE





Sizes 3" - 4" Model PR 600

Pressure Rating

Designed for use between 11 and 120 psi.

Installation _____

The Series 3100 Pressure Relief Valve is normally installed at the pump discharge, on the main pipeline or at the filter inlet.

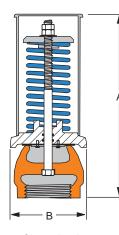
Options _____

• Available in BSPT (British) threads. Factory preset relief point.

Dimensional Information

Model PR 600						
Size	Dimension	Weight				
(Inches)	А	В	(Lbs.)			
2	14.00	5.25	8.5			
2-1/2	14.00	5.25	8.5			
3	14.00	5.25	9.0			
4	14.50	7.00	13.0			

Model PR 900							
Size	Dimensions (Inches)		Weight				
(Inches)	А	В	(Lbs.)				
3	15.25	5.25	14.0				
4	15.25	7.00	27.0				
6	21.00	10.88	74.0				



Sizes 3" - 6"

Model PR 900



Fresno Valves & Castings, Inc. 7736 East Springfield Avenue P.O. Box 40, Selma, CA 93662, U.S.A. (800) 333-1658 www.fresnovalves.com